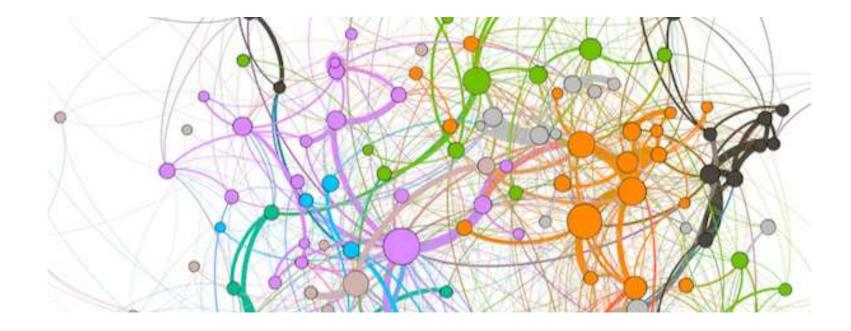
# Chapter 2 Network Models





- the concept of protocol layering and principles.
- the five layers of the TCP/IP protocol suite ; physical, data-link, network, transport, and application; addressing mechanism used in each layer.
- discussion of the OSI model (this model was never implemented in practice); comparison with the TCP/IP protocol suite may be useful to better understand the TCP/IP protocol suite.

### **PROTOCOL LAYERING**

- A word we hear all the time when we talk about the Internet is protocol. A protocol defines the rules that both the sender and receiver and all intermediate devices need to follow to be able to communicate effectively.
- When communication is simple, we may need only one simple protocol; when the communication is complex, we need a protocol at each layer, or protocol layering.

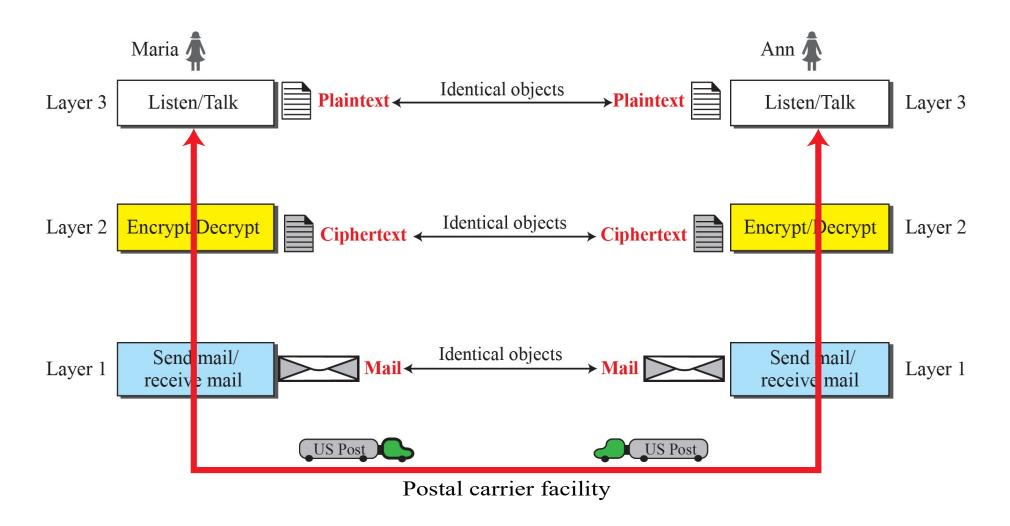


- Let us develop two simple scenarios to better understand the need for protocol layering.
- In the first scenario, communication is so simple that it can occur in only one layer.



#### A single-layer protocol

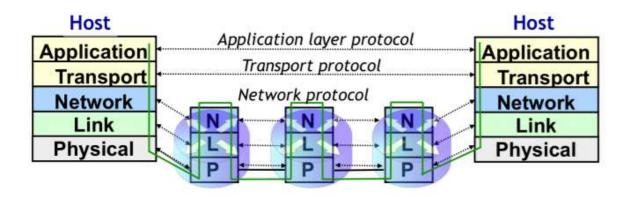
 In the second, the communication between Maria and Ann takes place in three layers.



#### A three-layer protocol

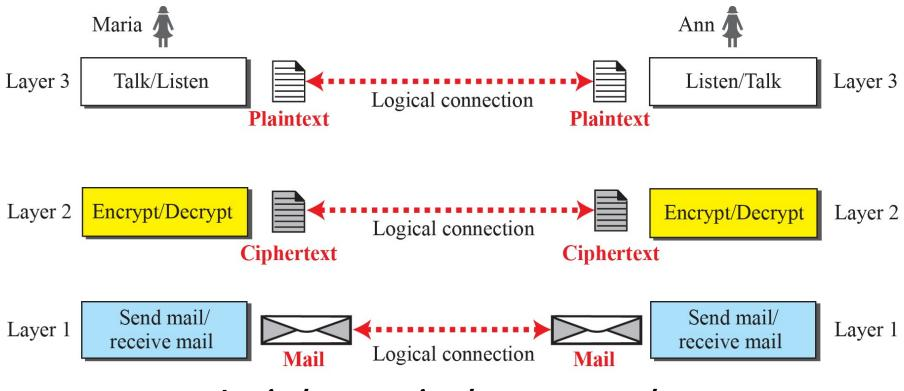
## Principles of Protocol Layering

- Let us discuss two principles of protocol layering.
- The first principle dictates that if we want bidirectional communication, we need to make each layer so that it is able to perform two opposite tasks, one in each direction.
- The second principle that we need to follow in protocol layering is that the two objects under each layer at both sites should be identical.





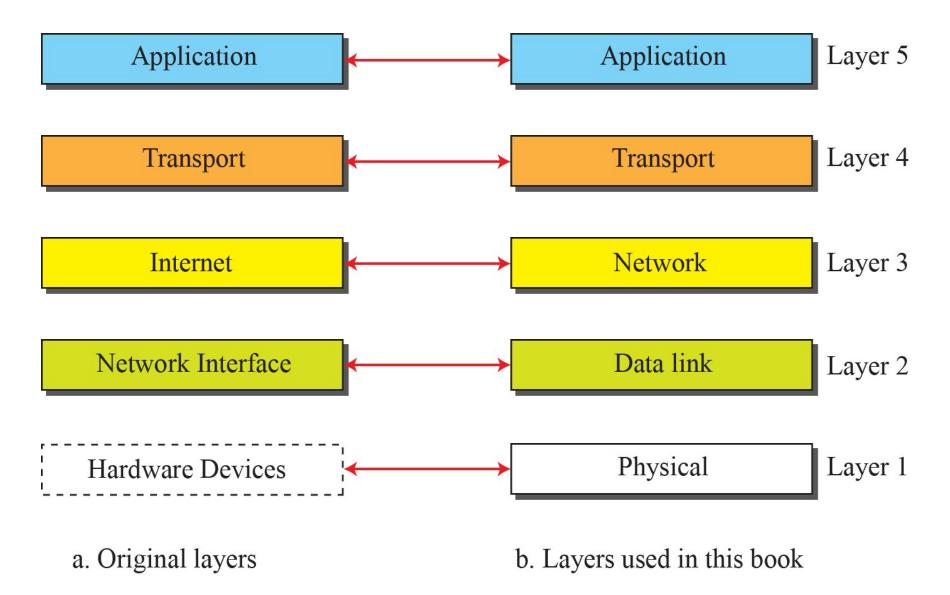
 After following the above two principles, we can think about logical connection between each layer



Logical connection between peer layers

Logical Connections

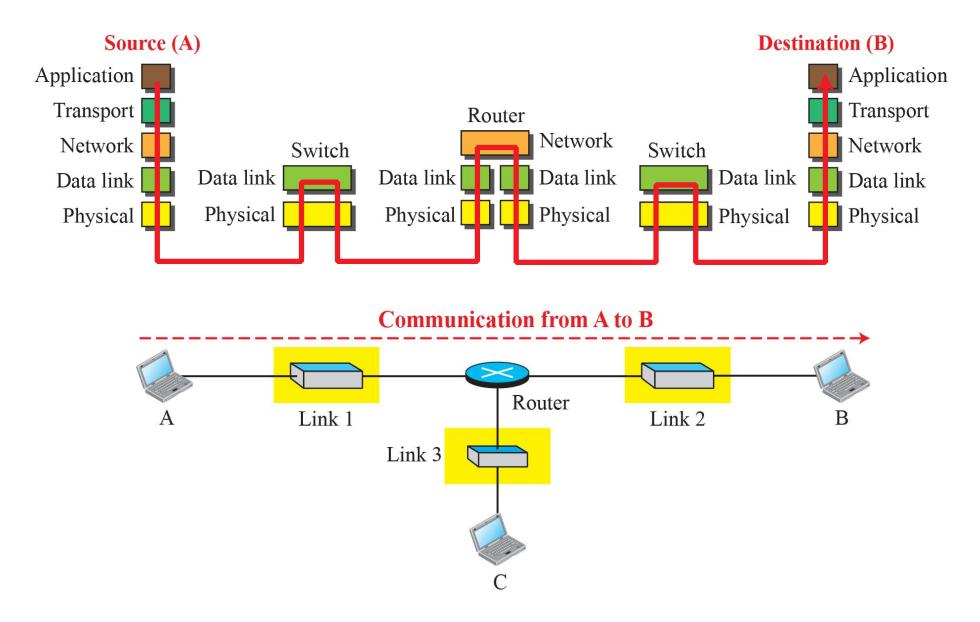
- After following the above two principles, we can think about logical connection between each layer
- This means that we have layer-to-layer communication. Maria and Ann can think that <u>there is a logical (imaginary)</u> <u>connection at each layer through which they can send the</u> <u>object created from that layer.</u>
- We will see that the concept of logical connection will help us better understand the task of layering we encounter in data communication and networking.



Layers in the TCP/IP protocol suite

Layered Architecture

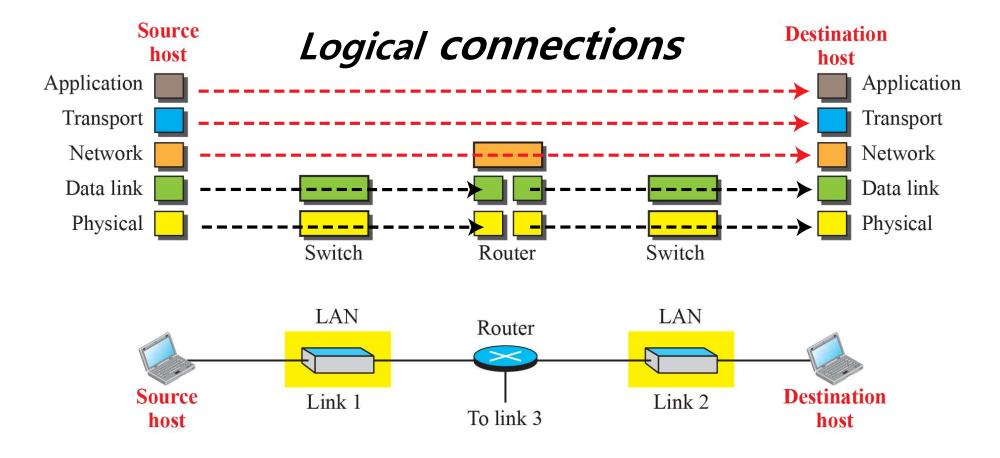
- To show how the layers in the TCP/IP protocol suite are involved in communication between two hosts, we assume that we want to use the suite in a small internet made up of three LANs (links), each with a link-layer switch.
- We also assume that the links are connected by one router.



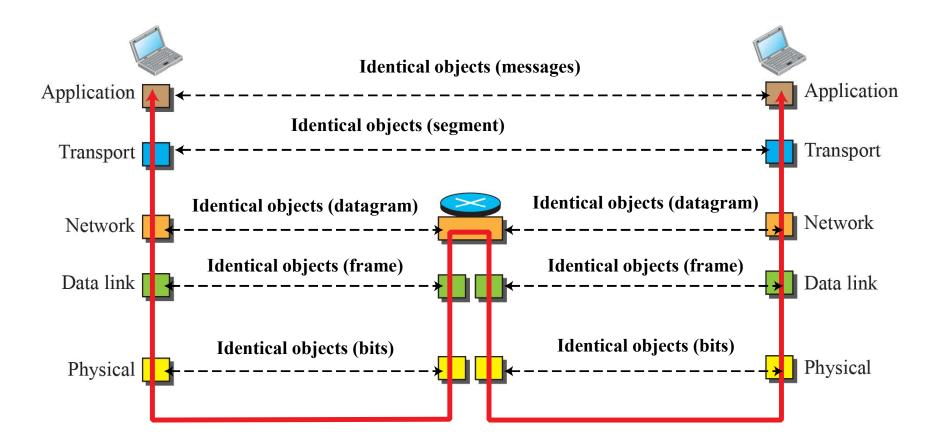
Communication through an internet

#### Layers in the TCP/IP Protocol Suite

- After the above introduction, we briefly discuss the functions and duties of layers in the TCP/IP protocol suite.
- Each layer is discussed in detail in the next. To better understand the duties of each layer, we need to think about the logical connections between layers.
- Next figure shows logical connections in our simple internet.



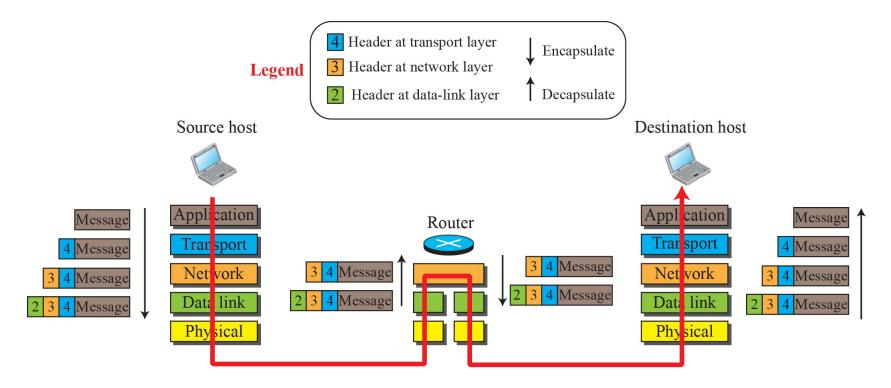
Logical connections between layers in TCP/IP



Identical objects in the TCP/IP protocol suite

### **Encapsulation and Decapsulation**

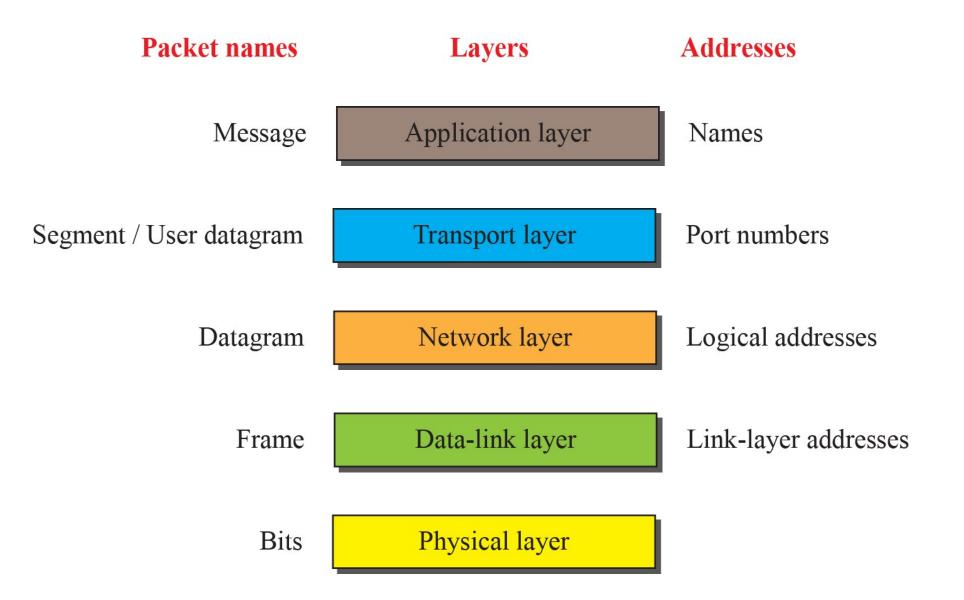
 One of the important concepts in protocol layering in the Internet is encapsulation/ decapsulation.



Encapsulation / Decapsulation



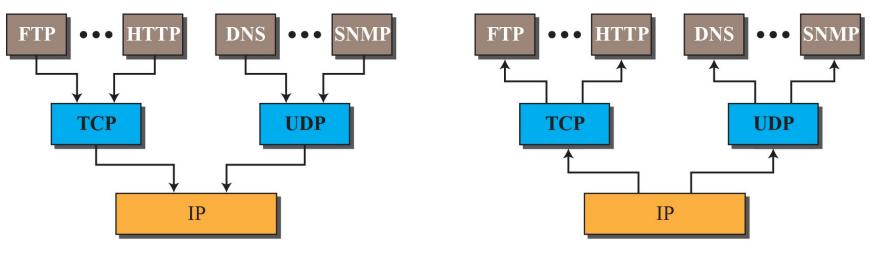
- It is worth mentioning another concept related to protocol layering in the Internet, addressing.
- We have logical communication between pairs of layers in this model. Any communication that involves two parties needs two addresses: source address and destination address.
- Although it looks as if we need five pairs of addresses, one pair per layer, we normally have only four because the physical layer does not need addresses; the unit of data exchange at the physical layer is a bit, which definitely cannot have an address.



Addressig in the TCP/IP protocol suiten

### Multiplexing and Demultiplexing

- Since the TCP/IP protocol suite uses several protocols at some layers, we can say that we have multiplexing at the source and demultiplexing at the destination.
- Multiplexing in this case means that a protocol at a layer can <u>encapsulate a packet</u> from several next-higher layer protocols (one at a time)
- Demultiplexing means that a protocol can <u>decapsulate and deliver a packet</u> to several next-higher layer protocols (one at a time).



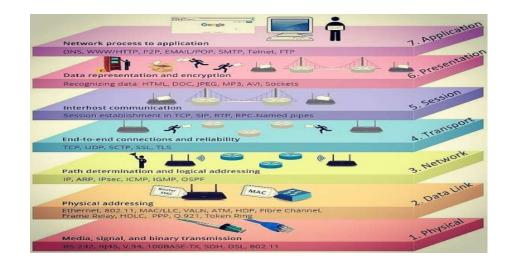
a. Multiplexing at source

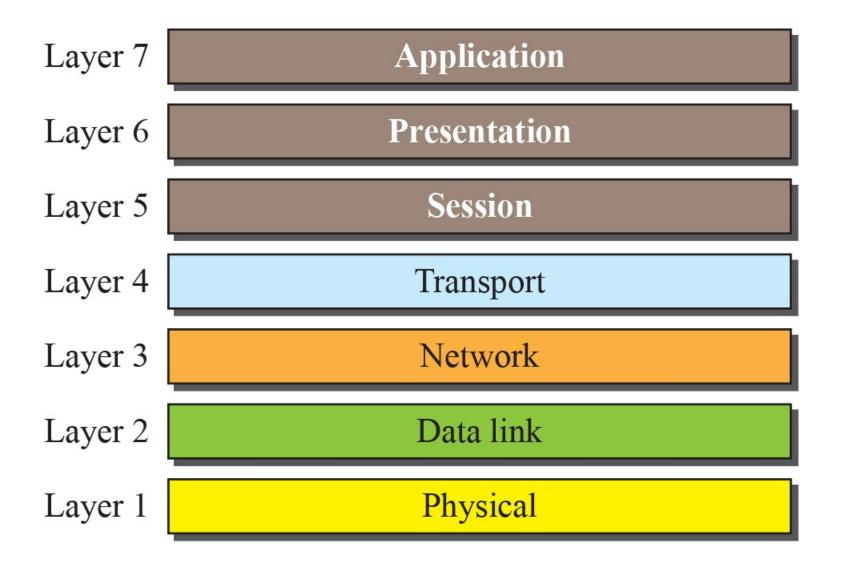
b. Demultiplexing at destination

#### Multiplexing and demultiplexing



- The Open Systems Interconnection model (OSI model) is a conceptual model that characterises the communication functions of a computing system without regard to its underlying internal structure and technology.
- Its goal is the interoperability of diverse communication systems with standard communication protocols.

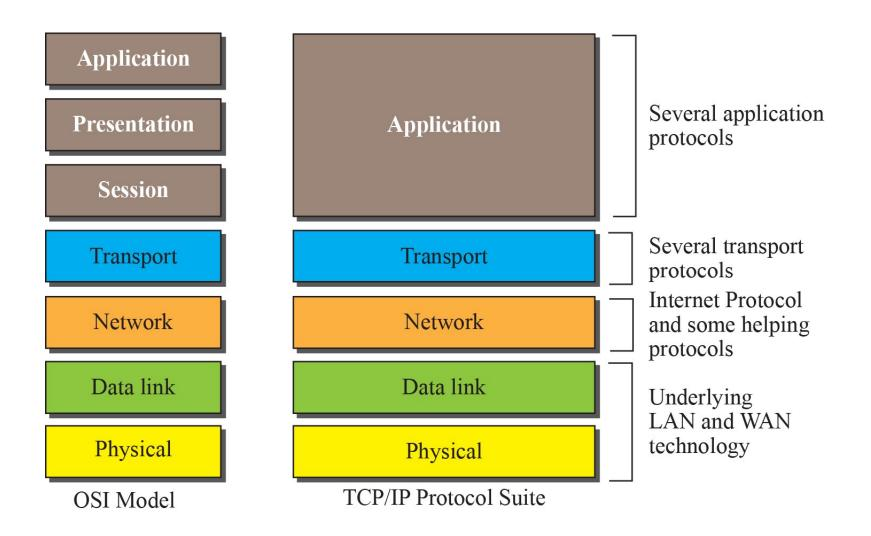




The OSI model

#### OSI versus TCP/IP

- When we compare the two models, we find that two layers, session and presentation, are missing from the TCP/IP protocol suite.
- These two layers were not added to the TCP/IP protocol suite after the publication of the OSI model.
- The application layer in the suite is usually considered to be the combination of three layers in the OSI model, as shown in next Figure.



TCP/IP and OSI model

#### Lack of OSI Model's Success

- The OSI model appeared after the TCP/IP protocol suite. Most experts were at first excited and thought that the TCP/IP protocol would be fully replaced by the OSI model.
- This did not happen for several reasons, which are agreed upon by all experts in the field.

